Construction Update

November 2017






Project Overview

Western Zone Grid Line 1-10

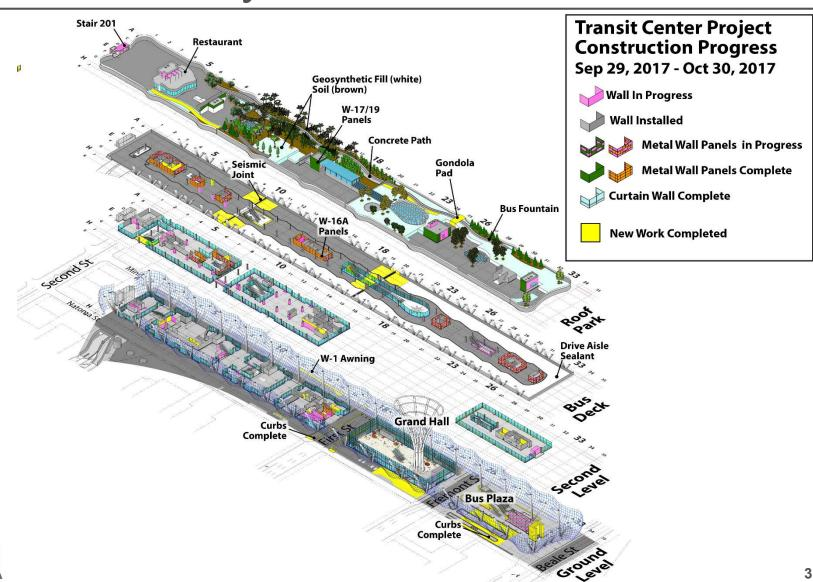
Central Zone Grid Line 10-20

Eastern Zone Grid Line 20-35

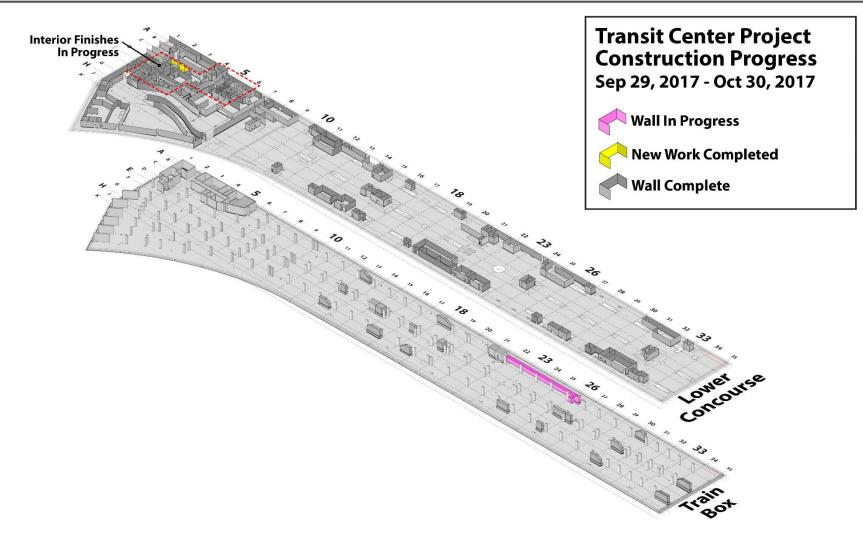




Recent Activity



Recent Activity






Construction Activity

Transit Center - West (GL1-20)	Transit Center - East (GL20-35)
-Rooftop landscaping underwayRooftop granite pathway pavers underwayBus Deck ceiling Mechanical, Electrical, Plumbing underway including hydrotestingBus Deck ceiling drip panels underwayBus Deck column covers in progressBus Deck drive aisle coating underwayElevators and Escalators underwayGround Level Sitework sidewalks and roadways under construction Electrical power cable distribution is now underway. Electrical conduits continueMain Distribution (MDF) and Intermediate Distribution Frame (IDF) Rooms underwayEquipment rooms buildout in progressWalls gypsum board and painting and Metal wall panels underway.	-Rooftop landscaping underwayRooftop granite pathway pavers underwayBus Deck ceiling Mechanical, Electrical, Plumbing underway including hydrotestingBus Deck column covers in progressBus Deck drive aisle coating is completeElevator and Escalators underwayGrand Hall -Terrazzo 70% completeMUNI Bus Plaza drive aisle and pedestrian islands under constructionElectrical power cable distribution is now underway. Electrical conduits continueMain Distribution (MDF) and Intermediate Distribution Frame (IDF) Rooms underwayEquipment rooms buildout in progress Walls gypsum board and painting and Metal wall panels underway.



Rooftop Park and Restaurant








Bus Deck Level – Bus Drive Aisle






Bus Deck Level – Ceilings






Bus Deck - Ceiling Fan and Backlighting






Grand Hall – Architect/Artist Vision versus Construction progress to date








Grand Hall –Terrazzo





Street Restoration- Minna Street






MUNI Bus Plaza - Drive Aisle






MUNI Bus Plaza – Buildout

Muni Bus Plaza Drive aisle north buildout Level 2 Offices readied for Tenant Improvement




Muni Bus Plaza drive aisle and ceiling buildout






Bollards and Equipment Deliveries







Electrical Construction is underway



Electrical Cable pulling Bus Deck

Switchgear Room B1561





Bus Storage Facility

Construction Underway

- Excavation/grading in progress.
- Abutments concrete placed.
- Underground Utilities in progress.
- Bus Link Ramp Viaduct ramp over Second Street formwork underway.
- Bus Link concrete box girder forms.
- Soil Management Plan in progress.

Challenges

- Concrete supply challenge continues and may impact schedule.
- Rebar supply challenge after the Sonoma/Napa wildfires.







Safety and Labor Statistics

Recordable & Lost Time Incidents:

Recordable Incidents this period October 2017:		Lost Time Incidents this period October 2017:	0
Total Recordable Incidents -Year 2017:	9	Total Lost Time Incidents - Year 2017:	3

WOJV Average Annual Recordable Incident Rate 2011 Through 2015	3.04	WOJV Average Annual Lost Time Incident Rate 2011 Through 2015:	0.38
Nat'l/ State Annual Average Recordable Incident Rate 2011 Through 2015:	2.76	Nat'l/ State Annual Average Lost Time Incident Rate 2011 Through 2015:	1.36

Craft Hours:

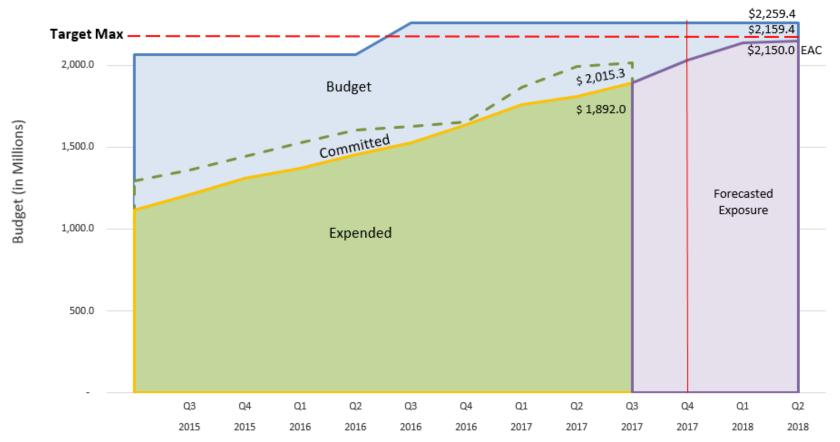
Total Transit Center Craft Hours 2011 - YTD 2017 :		Total Transit Center Craft Hours YTD 2017 :
4,208,682	174,916	1,362,767



Budget

Phase 1 Transbay Transit Center Program

Data thru: September 17





84% Program Budget 97% Contract Time

Contingency Cost

Contingency Tracking (\$millions)

	Construction Contingency	CM/GC Contingency	Program Reserve	Total Contingency & Reserve
Baseline Budget Amounts	\$61.8	\$32.5	\$116.9	\$211.3
Contingency Usage Through Sept 2017	(\$28.9)	(\$4.0)	\$4.7	(\$28.3)
Remaining Baseline Budget Amounts (Sept 2017)	\$32.9	\$28.5	\$121.6	\$183.0
Total Draws/Adds October 2017	(\$2.7)	(\$0.0)	(\$3.6)	(\$6.3)
Remaining Balances	\$30.2	\$28.5	\$118.0	\$176.7

Uses of Contingency this period

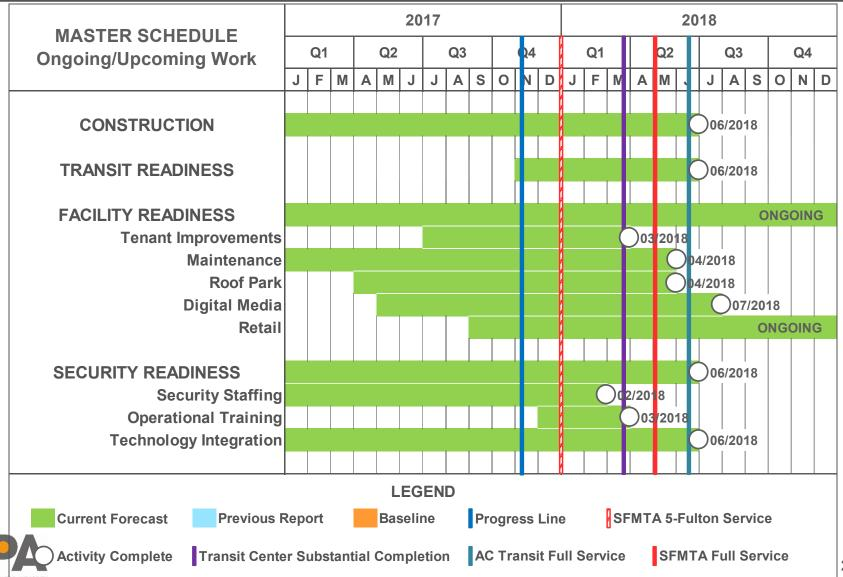
301 Mission Wall agreement, Zone 4 Bus Shelters, Add'l Sidewalks/Curb/Gutter at Bus Ramp. Program Reserve for legal expenses, and financing expenses related to City and Bridge financing.

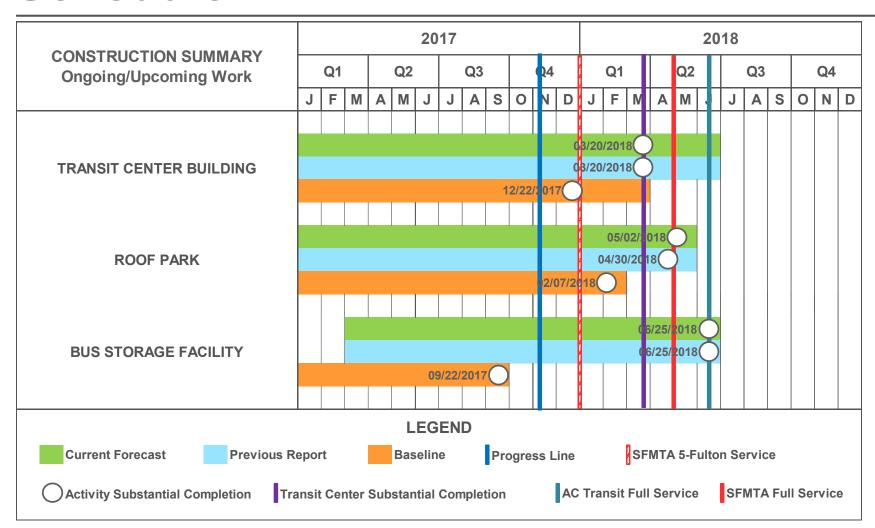
Forecasted Contingency Use

CM/GC: \$0.6

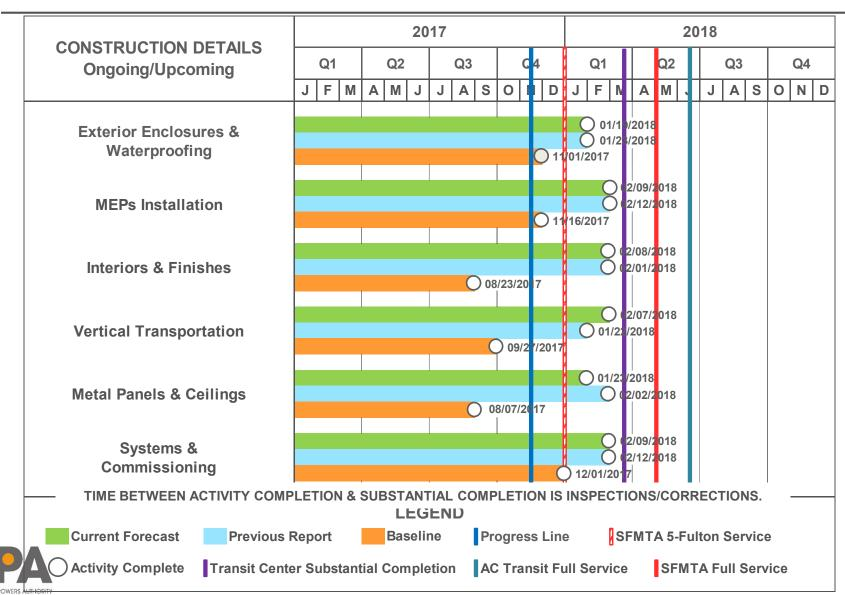
Construction: \$6.0 Program Reserve: 0.0

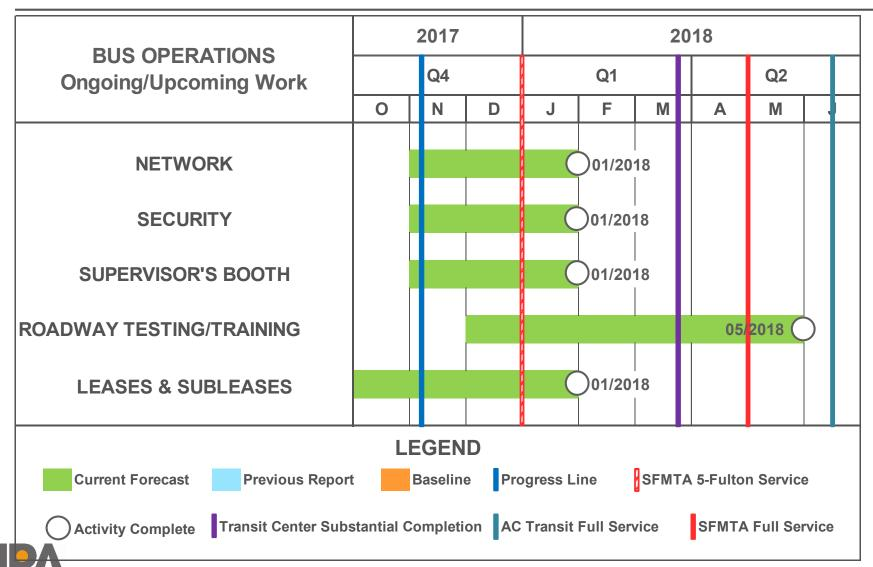


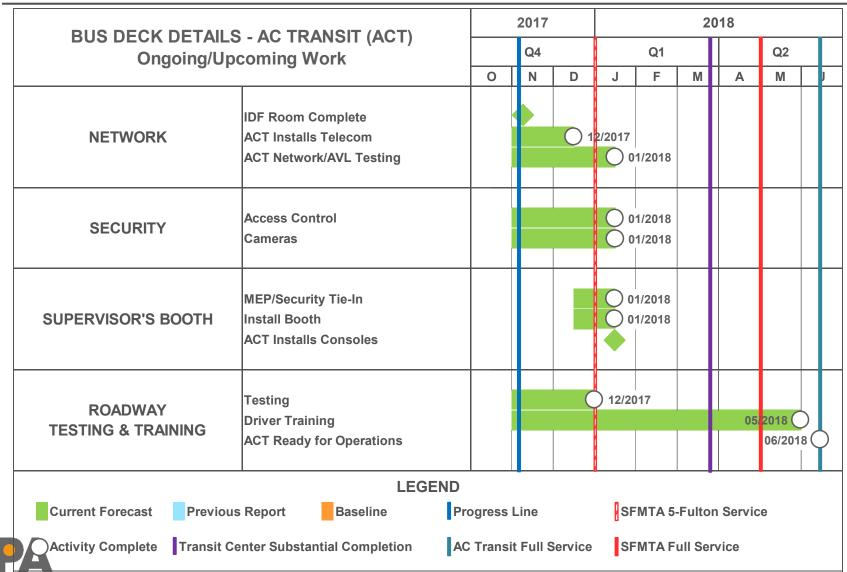


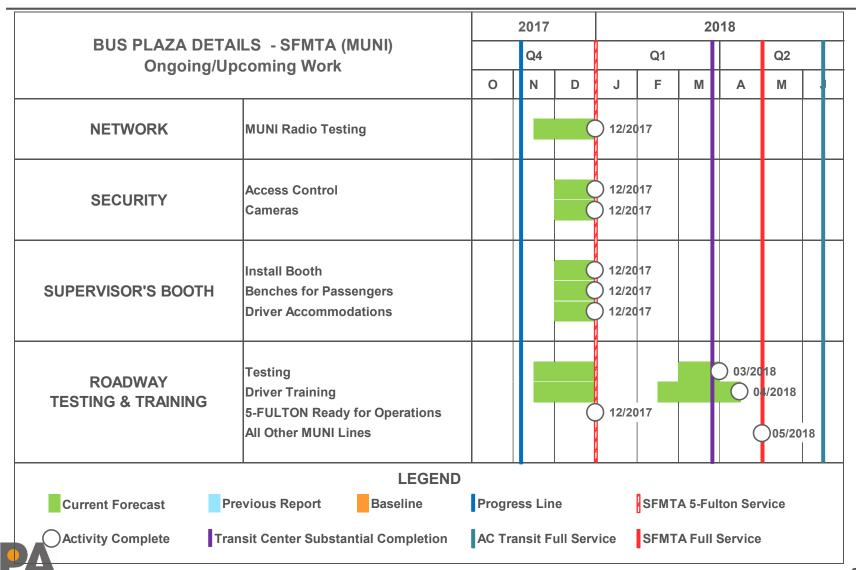




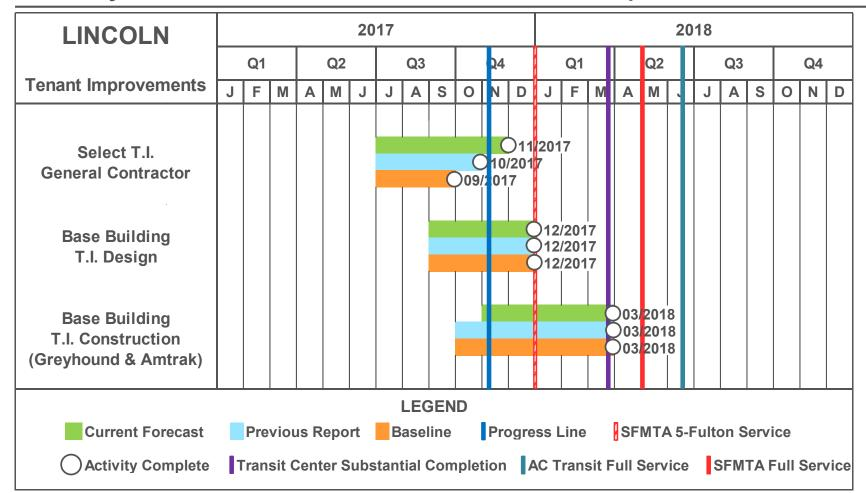






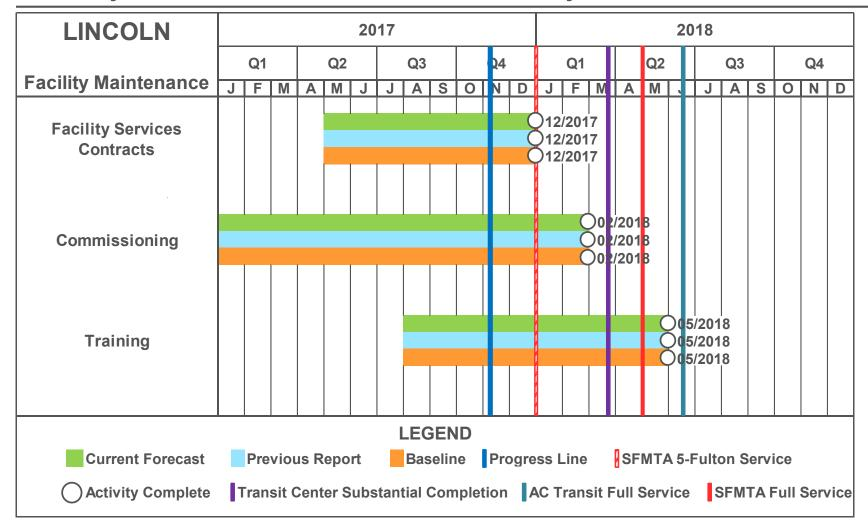


Facility Readiness – Lincoln Tenant Improvements



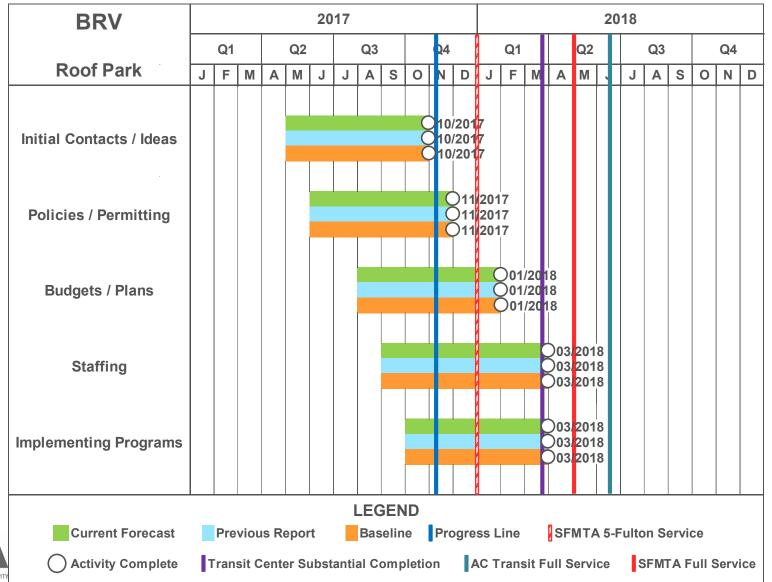


Facility Readiness – Lincoln Facility Maintenance



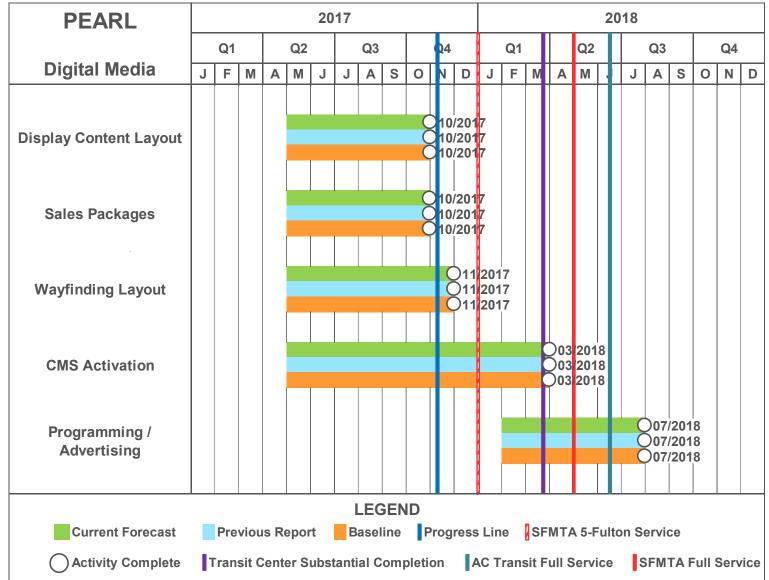


Facility Readiness – BRV Roof Park



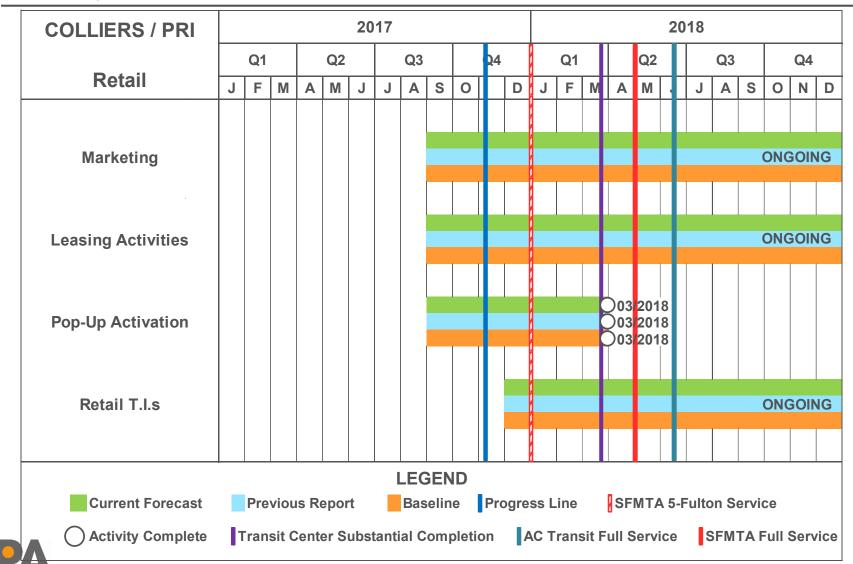


Facility Readiness – Pearl Digital Media

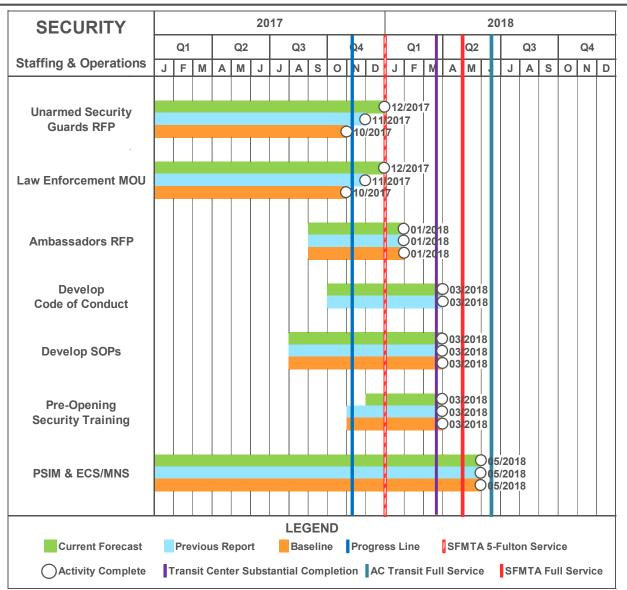




Facility Readiness – Colliers / PRI Retail



Facility Readiness - Security





Risks

Schedule

Schedule Milestones generally held in past month. Schedule remains about 12 weeks beyond contractual Substantial Completion.

Challenged Activities include:

- 1. Electrical Subcontract Production Rates in both Normal Voltage and Low Voltage Distribution is single largest obstacle to completion.
- Fabrication and Installation of Column Covers as well as E2 Pylons at Roof Park level have slipped in the previous reporting period and are of greater concern, but continuously trying to identify workarounds to support the schedule.
- 3. Activity focus on Muni Bus Plaza better ensuring Public Transit Operations beginning December 2017.
- 4. Concentration of work at Grand Hall and Bus Deck continues to support Bus Deck operations by March 2018.



Risks

Schedule

WOJV Mitigation Strategy Update:

- 1. Targeted Shift Work and Overtime for Critical Trades.
- 2. Increased Supplementation of Electrical Work.
- 3. Scope Shift Between Subcontractors for Site Concrete.
- 4. Possible Future Supplementation for Column Covers.
- 5. Possible Future Supplementation for Interior Finishes.





Questions?

